


### NATIONAL ENERGY TECHNOLOGY LABORATORY



### Support:

NETL-ORD's Innovative Process Technologies Field Work Proposal through the RES site support contract at NETL


# Development of Pore-Scale Models for Diffusion-Reaction Systems with Application to CO2 Adsorption

Nagendra Krishnamurthy & Danesh Tafti Mechanical Engineering, Virginia Tech Blacksburg, VA



### **Motivation**

- Porous particles
  - Widely used in chemical processes
  - High surface area and selectivity
  - Categorized based on pore size
    - Microporous (< 2 nm)
    - Mesoporous (2 nm 50 nm)
    - Macroporous (> 50 nm)



SEM images of macroporous structures of weakly intergrown spherical particles (source: [1])




[1] Mohanty et al (2011)

### **Motivation**

- Mesoporous silica particles, impregnated with polyethylimine (PEI) used for carbon capture process
- One of the technologies being pursued for carbon capture and storage (CCS) process

Develop numerical tools to quantify the heat and mass transfer phenomena occurring in porous particles

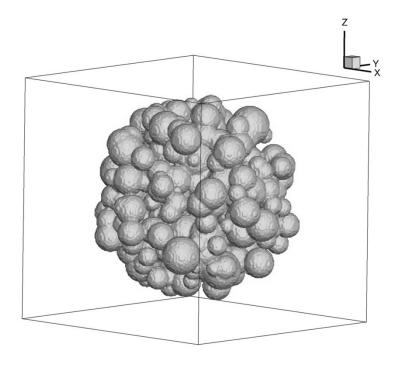


SEM image of mesoporous silica (source: Wikipedia)



# **Challenges**

- Complex network of porous microstructures
- A multi-physics problem
  - CO2 diffusion
  - Heat Transfer
  - Adsorption-desorption kinetics
- Multi-scale nature
  - Particles are sized ~100 µm while smallest pore channels are ~30 nm!



A porous spherical particle created using stochastic reconstruction with a porosity of 0.40



# **Approach**

# Macro-pore modeling

- Pore-resolved DNS simulations
- Heat and mass transfer

# Sub-pore modeling

- Physical phenomena at unresolved scales
- Knudsen effects and adsorption

### Carban

### Immersed boundary method

- Complex microstructures
- Conjugate heat transfer

### carbanta

### Realistic porous media

- Stochastic reconstruction with high resolution imaging
- Species and energy diffusion




# **Immersed Boundary Method (IBM)**

- Implemented in our in-house code GenIDLEST
- A finite-volume code with **nonstaggered** grid formulation
- Use of curvilinear coordinates
- Capabilities
  - Conjugate heat transfer
  - Species diffusion
  - Wall modeling


D,  $D_0 = 2D_i$ 

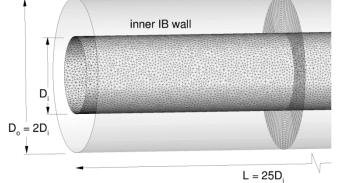
NATIONAL ENERGY TECHNOLOGY LABORATORY

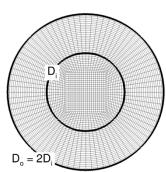


A 2D porous medium created using stochastic reconstruction with a porosity of 0.70

A thick circular tube simulation with conjugate heat transfer

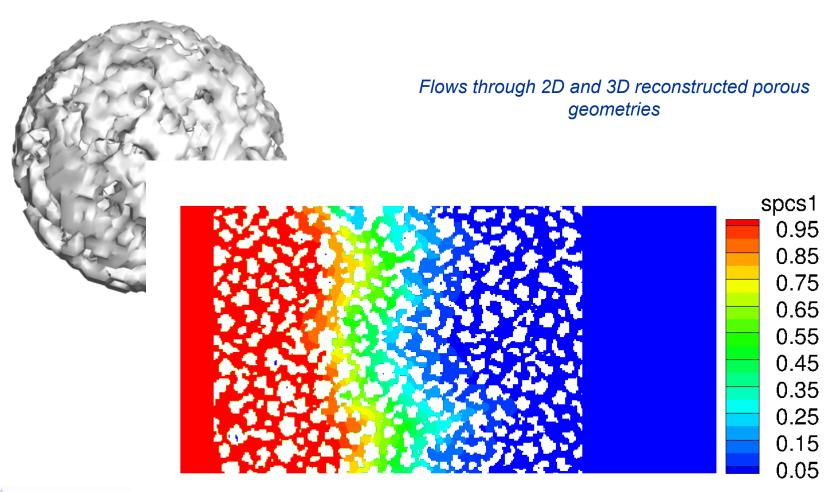








### **Immersed Boundary Method (IBM)**





# **Approach**

# Macro-pore modeling

- Pore-resolved DNS simulations
- Heat and mass transfer

# Sub-pore modeling

- Physical phenomena at unresolved scales
- Knudsen effects and adsorption

### Pore network model

- Fractal-like pore network
- · Heat and mass transfer
- Surface adsorption kinetics

### nmersed boundary method

crostructures eat transfer

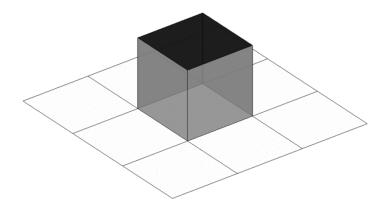
### Porous media flows

- Stochastic reconstruction
- Species diffusion



### **Pore Network Model**

- A multi-level hierarchical system composed of cylindrical pores
- In the pore network model solve equations for
  - Species and heat diffusion
  - Surface adsorption kinetics
- Coupling with macro-pore system for mass and energy conservation




Example Van Koch surface with cubic structures\*\*

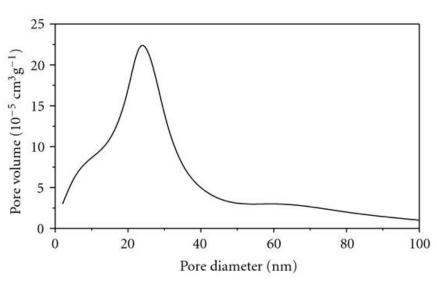
\*\* Source: Wikipedia



### **Pore Network Model**

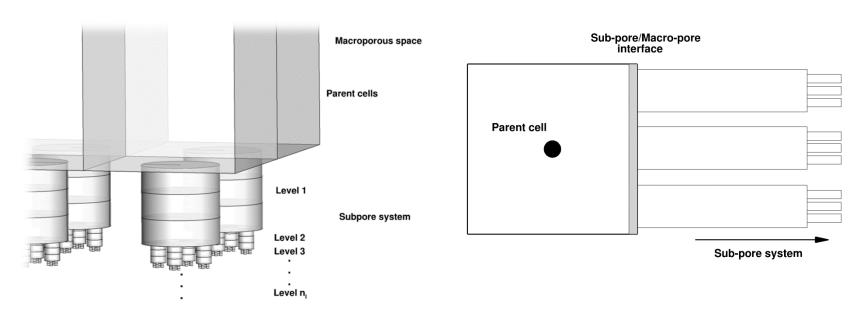
- Geometric parameters
  - Hierarchical levels with larger channels branching into smaller ones
  - Desired pore channel size range and specific area specified based on experimental measurements
  - Number of levels and branches derived to satisfy given pore size distribution (PSD) and porosity







### **Pore Network Model**



- Diffusion (heat and mass) into sub-pore channels
- Adsorption on the sub-pore channel surface
- Sub-pore/macro-pore interface coupling with macro-pore system
  - Parent cell included in solution for coupling with macro-system (ensures implicit conservation)
  - Source terms to include the adsorption/desorption effects



# **Mass and Energy Diffusion Modeling**

- 1D unsteady governing equation
- Composition dependent mixture property calculation
- Mass transport
  - Bosanquet formula for effective diffusion coefficient
  - Temperature dependence based on kinetic theory considerations

$$\frac{\partial(\phi)}{\partial t} = \frac{\partial}{\partial x} \left( \alpha_{eff} \frac{\partial \phi}{\partial x} \right) + \omega$$

Bosanquet formula

$$\frac{1}{D_{eff}} = \frac{1}{D_{bulk}} + \frac{1}{D_{Kn}} + \cdots$$

Chapman and Cowling correlation:

$$D_{bulk} = 0.001858 \, T^{\frac{3}{2}} \sqrt{\frac{M_1 + M_2}{M_1 M_2}}$$

Knudsen diffusion:

$$D_{Kn} = \frac{1}{3} d_p \sqrt{\frac{8R_u T}{\pi M}}$$



# **Mass and Energy Diffusion Modeling**

- 1D unsteady governing equation
- Composition dependent mixture property calculation
- Mass transport
  - Bosanquet formula for effective diffusion coefficient
  - Temperature dependence based on kinetic theory considerations
- Energy transport
  - Sutherlands law for temperature dependence of thermal conductivity
  - Knudsen number dependence of the bulk conductivity

$$\frac{\partial(\phi)}{\partial t} = \frac{\partial}{\partial x} \left( \alpha_{eff} \frac{\partial \phi}{\partial x} \right) + \omega$$

Sutherland's law:

$$\frac{\kappa_{bulk}^c}{\kappa_0^c} = \left(\frac{T}{T_0}\right)^{\frac{3}{2}} \cdot \frac{T_0 + S}{T + S}$$

Reduced thermal conductivity

$$\kappa_{gas} = \frac{\kappa_{bulk}}{1 + Kn \cdot \frac{2 - \alpha_T}{\alpha_T} \cdot \frac{9\gamma - 5}{\gamma + 1}}$$



# **Adsorption/Desorption Modeling**

- Rate equation derived from first principles
  - Molecular wall impact rate

$$F = \frac{p}{\sqrt{2\pi m R_u T}}$$

Sticking model

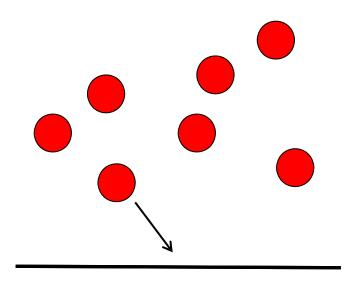
$$S = f(\theta) \cdot \exp\left(-\frac{E_{ads}}{R_u T}\right)$$

Rate of adsorption

$$R_{ads} = S \cdot F$$

Rate of desorption

$$R_{des} = g(\theta) \cdot \exp\left(-\frac{E_{des}}{R_u T_s}\right)$$



Surface with adsorption sites

Final form for rate equation

$$\frac{d\theta}{dt} = R_{ads} + R_{des}$$



# **Adsorption/Desorption Modeling**

- Linear sticking model for CO2 molecules is used
- Second order rate equation
- Resulting equation is **non-linear** in  $\theta$  (form is similar to \*\*Lee et al.)
- Parameters  $N_S$ ,  $E_{ads}$ ,  $\Delta S$ ,  $E_{des}$  will be from **experimental** calibration
- Calibration using equilibrium surface coverage values ( $\theta_{eq}$  obtained by using  $\frac{d\theta}{dt} = 0$ )

\*\* CO2 adsorption measurements conducted at NETL by Lee et al. (2011 PCC)

$$\frac{d\theta}{dt} = K_{ads}(1 - 2\theta)^2 - K_{des}\theta^2$$

$$K_{ads} = \frac{p}{\sqrt{2\pi m k_B T}} \cdot \frac{1}{N_S} \cdot \exp\left(-\frac{E_{ads}}{R_u T}\right)$$

$$K_{des} = -\frac{e\kappa k_B T}{h} \cdot \exp\left(\frac{\Delta S}{R_u}\right) \cdot \exp\left(-\frac{E_{des}}{R_u T_s}\right)$$

 $\theta$  surface coverage

p partial pressure of CO2

 $N_s$  no. of ads. sites per unit area

 $E_{ads}$  Activation energy for adsorption (J/mol)

 $E_{des}$  Activation energy for desorption (J/mol)

 $\Delta S$  Entropy of adsorption reaction (J/mol/K)

 $T_{\rm s}$  Surface temperature

 $\kappa$  pre-exponential correction term

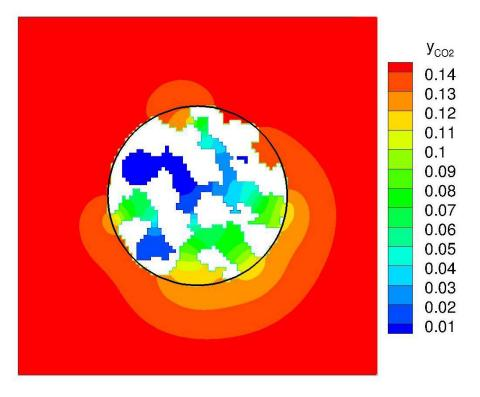
 $k_B$  Boltzmann constant (1.38×10<sup>-23</sup> J/K)

h Plancks' constant  $(6.63 \times 10^{-34} \text{ J s})$ 



### **Problem Description**

- 2D porous particle of porosity
   60%
- Particle pore space initially with 0% CO2
- Ambient conditions
  - 15% CO2 (and 85% N2)
  - Temperature 300K
- Domain boundaries at ambient condition – acting as infinite sources

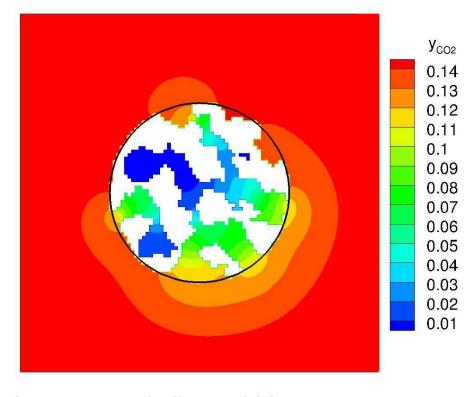


Sectional view of diffusion of CO2 into a porous particle



### **Problem Description**

- Particle properties
  - Particle diameter 100 microns
  - Macro-pore porosity 50%
  - Sub-pore 20%
  - Sub-pore channel size range –
    1 micron to 30 nm
  - Specific area 50 m²/g (increase of 100 times than macro-particle)
  - Four levels with uniform scaling ratio

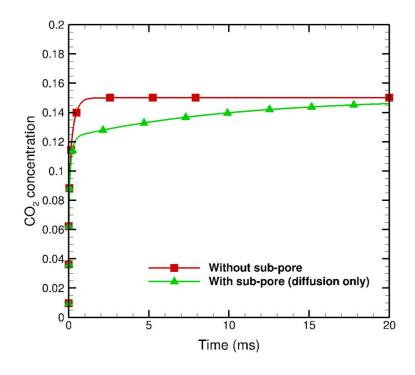


Sectional view of diffusion of CO2 into a porous particle



# **Effect of Sub-pore System**

- Four types of simulations
  - No sub-pore system
  - Sub-pore system with mass diffusion only
  - Sub-pore system with adsorption only
  - Sub-pore system with mass diffusion and adsorption
- Macro-pore diffusion expected to be faster
- Sub-pores affect macro-pore saturation!

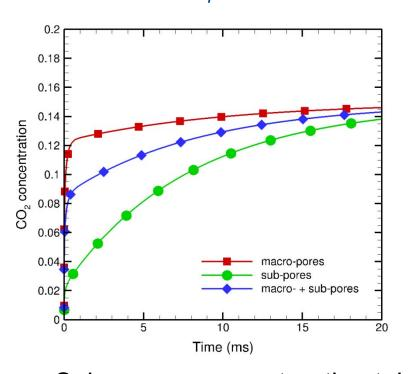


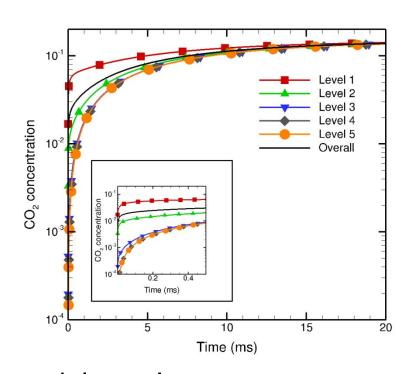
CO2 concentration level in entire particle macropore space



# **Diffusion-only Case**

CO2 concentration averaged over particle porespace CO2 concentration averaged on a per-level basis



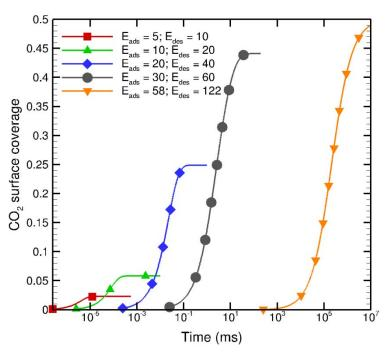


- Sub-pore space saturation takes much longer!
- Smallest channels take longest to saturate...



# **Adsorption-only Case**

- CO2 concentration within the sub-pore space is 0.15 (constant)
- No dependence on levels because of same pressure/temperature
- Asymptotic value expected to depend on ambient conditions (pressure/temperature) and kinetic parameters
- Expected saturation time depends on the parameters in the surface kinetics

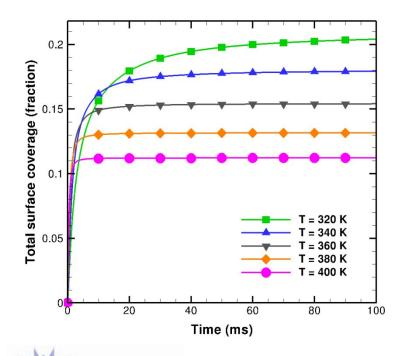


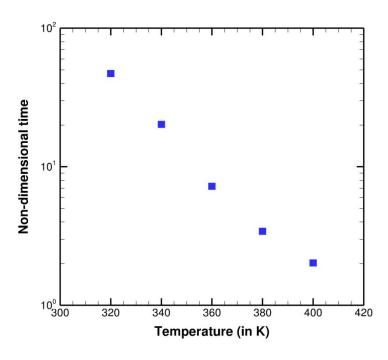
CO2 surface coverage at different adsorption rates



# **Effect of Temperature – Adsorption only**

 Adsorption on the particle surface  Effect of temperature on saturation time

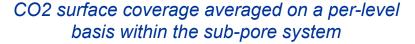


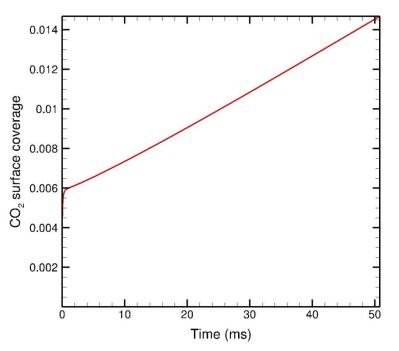


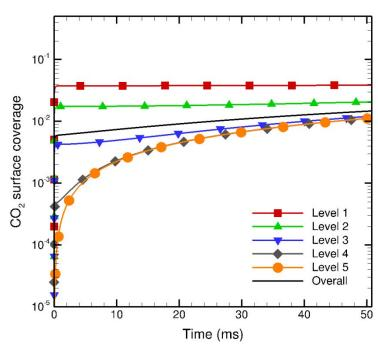


# **Diffusion + Adsorption Case**

CO2 surface coverage averaged over all of the sub-pore surface








- For E<sub>ads</sub> = 10 kJ/mol, E<sub>des</sub> = 20kJ/mol case
- Similar trend follows at individual levels
- Final expected value of saturation is around 0.05 surface coverage
- A diffusion-limited case adsorption behavior is completely different than in adsorption-only case!



# **Macro-/Sub-pore Interchangeability**

- Square particle with only two channel sizes – 1 and 2 µm
- Case 1 (with macro-pore)
  - Larger channel modeled with IBM, smaller one as a subpore
- Case 2 (without macro-pore)
  - Both channels modeled as sub-pores (no IBM)
- Volume contributions of the two channel sizes are maintained to be the same between two cases



A square porous particle within a square domain

– the larger channels are modeled using IBM as

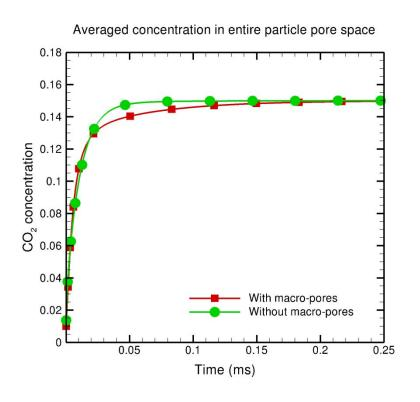
macro-pores (Case 1)

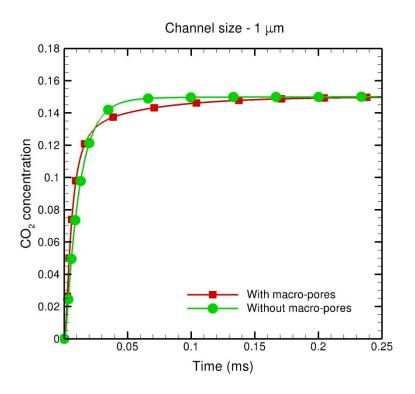


# Macro-/Sub-pore Interchangeability

CO2 concentration levels averaged over entire pore space for the two cases

CO2 concentration levels averaged over the smaller channel only for the two cases







### **Conclusions**

- A single framework to account for multi-scale, multi-physics problems in porous media
  - Immersed boundary method (IBM) for macro-pore channels
  - Sub-pore modeling methodology for unresolved channels
- A general model that is applicable to many reaction-diffusion system in porous media
- Sub-pore geometry based on experimental (if available) porosity measurements
- Within sub-pore system, solve for simplified governing equations –
   physically accurate, yet tractable from a practical standpoint
- Applicable to problems without macro-porosity i.e., full particle porosity is modeled using pore network model



### **Future Work**

- Inclusion of conjugate heat transfer in the simulations
- Run single-particle simulations for different conditions of pressure and temperature to obtain CO2 adsorption isotherms
- Modularize pore network model for use to model full particle in other software frameworks such as MFIX.



### **Publications**

### Peer-review journals

- "Flows Through Reconstructed Porous Media using Immersed Boundary Methods", K. Nagendra and D.K. Tafti, Journal of Fluids Engineering, 2014.
- "A Novel Approach for Conjugate Heat Transfer Problems in Immersed Boundary Framework", K. Nagendra and D.K. Tafti, Journal of Computational Physics, 2014.

### Conference proceedings

"Flows Through Reconstructed Porous Media Using Immersed Boundary Methods", K. Nagendra and D.K. Tafti, FEDSM2012-72128, FEDSM 2012, Peurto Rico.

### Presentations

- "Heat and Mass Transfer in Porous CO2 Sorbent Particles", K. Nagendra and D.K. Tafti, NETL Multi-phase Flow Workshop 2011, Pittsburgh PA.
- "Direct Numerical Simulation of CO2 Diffusion in Reconstructed Solid Sorbent Particles", K. Nagendra and D.K. Tafti, NETL Multi-phase Flow Workshop 2012, Morgantown WV.
- "A Novel Sub-pore Modeling Methodology for CO2 Capture in Meso-porous Particle Systems", K. Nagendra and D.K. Tafti, NETL Multi-phase Flow Workshop 2013, Morgantown WV.


### Under preparation

- "A subgrid pore network model for reaction-diffusion phenomena in porous media", K.
   Nagendra and D. K. Tafti
- "Modeling CO2 diffusion and adsorption in mesoporous silica particles", K. Nagendra and D. K. Tafti





### NATIONAL ENERGY TECHNOLOGY LABORATORY



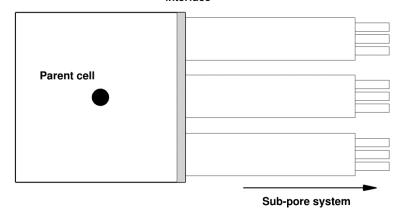
### Thank you!

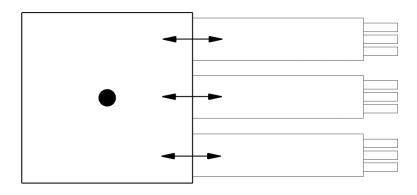
Questions?



# **Sub-pore Model**

### Sub-pore/Macro-pore interface

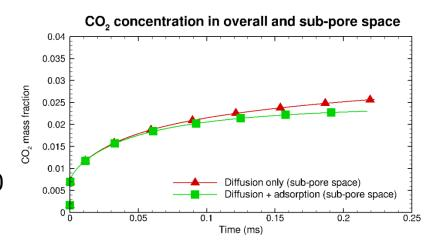


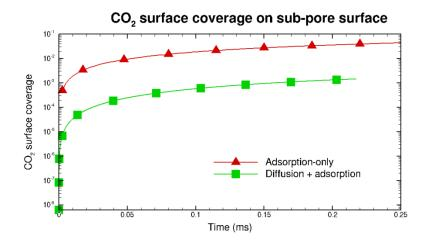




# **Multi-scale Challenges**

- Widely varying time-scales
  - Diffusion at macro-pore ~1 ms
  - Diffusion at sub-pore ~100 ms (expected)
  - Adsorption at surface ~1-100 s (expected)
- Results in the time-step being extremely small – currently using 1 ns
- Combined behavior is very different than the constituent physical models





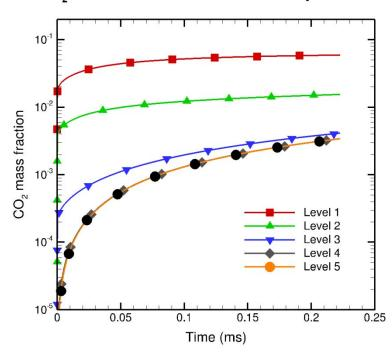


# **Diffusion-only Case**

### CO<sub>2</sub> concentration in overall and sub-pore space

# 0.18 Output Diffusion only (macro- + sub-pore space) Diffusion only (sub-pore space) Output Output

### CO<sub>2</sub> concentration at different sub-pore levels



- Sub-pore space saturation takes much longer!
- Smallest channels take longest to saturate...

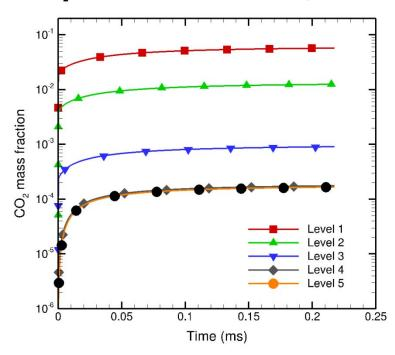


# **Diffusion + Adsorption Case**

### CO<sub>2</sub> concentration in overall and sub-pore space

# 0.18 Diffusion + adsorption (macro- + sub-pore space) 0.15 Diffusion + adsorption (sub-pore space) 0.15 Diffusion + adsorption (sub-pore space) 0.09 Diffusion + adsorption (sub-pore space) 0.15 Diffusion + adsorption (sub-pore space) 0.17 Diffusion + adsorption (sub-pore space) 0.18 Diffusion + adsorption (sub-pore space) 0.19 Diffusion + adsorption (sub-pore space) 0.10 Diffusion + adsorption (sub-pore space)

### CO<sub>2</sub> concentration at different sub-pore levels



- Sub-pore space seems to be asymptote at a much lower value of CO2 than ambient
- Similar trend follows (as expected) at different levels



# **Effect of Temperature – Diffusion only**

- Diffusion (only) into particle pore space
- Effect of temperature on saturation time

